# Interfacing the dashboard of an ITL Hoshiarpur tractor

for the Heagle project

### M.T. Konstapel

#### 2024-07-11

#### Abstract

The Heagle project is an attempt to design and build an electric tractor. For this project I am designing an interface between the existing dashboard and the electric motor drive.

### Contents

	Pin out dashboard electric tractor  1.1 16 Pin connector	
2	RPM meter	5
3	Fuel gauge	6
_	License 4.1 Software	7



Figure 1: The Heagle

# 1 Pin out dashboard electric tractor



Figure 2: Dashboard



Figure 3: Dashboard back side

### 1.1 16 Pin connector



Figure 4: 16 Pin connector

Pin	Color	Function
1		
2		
3	Yellow/Blue	Temperature
4	Violet	Fuel Gauge
5	Blue/Red	BAT + VE
6	Green	RPM
7	Black	Neutral
8	Black/Yellow	IGN + VE
9		
10		
11	Green/White	Air filter
12	Yellow/White	Bat. Dischr
13		
14		
15		
16		

### 1.2 8 Pin connector




Figure 5: 8 Pin connector

Pin	Color	Function
1	Yellow	Service
2		
3 4	Drown /Vollow	Low Oil
4 5	Brown/Yellow	Low On
6		
7	Brown	Glow plug
8		

### 2 RPM meter



Figure 6: RPM meter

The RPM meter can be controlled by applying a square wave signal (0V/5V) with a frequency between 50Hz and 600Hz to pin 6 of the 16 pin dashboard connector.

The tabel below gives the measured values.

RPM (1/min)	Frequency (Hz)
250	55
500	116
750	176
1000	234
1250	294
1500	356
1750	416
2000	476
2250	533
2500	596

There is a linear correlation between RPM and frequency given by the formula:

$$y = 0.24x - 4$$

Where y is frequency in Hz and x is RPM

This formula can be simplified to:

 ${\rm frequency} = {\rm RPM} \ / \ 4$ 

or

RPM = 4 x frequency.

## 3 Fuel gauge



Figure 7: Fuel gauge

The fuel gauge is a mechanical balanced coil type meter. With a simple adapter it can be controlled directly by the EMUS G1 BMS. The inverting jumper needs to be installed.

PDF file

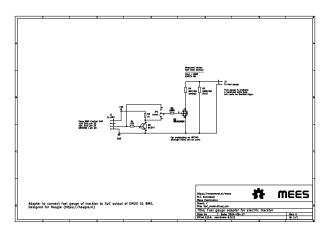


Figure 8: Schematic fuel gauge adapter




Figure 9: Prototype fuel gauge adapter

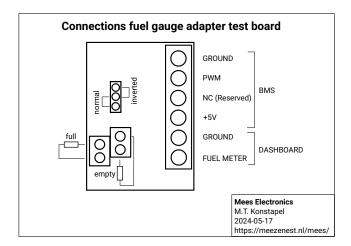


Figure 10: Connection diagram fuel gauge adapter

#### 4 License

Copyright (C) 2024 M.T. Konstapel

https://meezenest.nl/mees/

All software is published as open-source software (GPL). All hardware is published as open-source hardware (OSH).

#### 4.1 Software

This program is free software: you can redistribute it and/or modify it under the terms of the GNU General Public License as published by the Free Software Foundation, either version 3 of the License, or (at your option) any later version.

#### 4.2 Hardware and documentation

This work is licensed under a Creative Commons Attribution-ShareAlike 4.0 International License.